


April 17, 2025 — Joe Little. Version 23.

© Joseph Little 2025

ı

Reminder

- I can send you a PDF of this slide deck...
- If I already have it connected to this webinar.
- ...OR, you add your email in the chat (or email it to me)



Agenda

- 1. Unique Agile Release Planning workshop
- 2. Workshop details
- 3. Information about Online

- Some quick basics
- Your questions
- · Let's talk ~30 minutes




Agile Release Planning

- · It's a key problem area.
- It is the start, and if you do not start well...
 it's messy.
- It is complex, but we simplify it to help you learn.
- In doing it, you learn key, absolutely key, basic skills.
- · We make it real.



Benefits

- · You can do it better!
 - At the high level and the low level
- · You learn to teach it better!
- You can address key problems blocking Agile success
- · You can use it to change the culture
- You get certified




ONE: The Unique Agile Release Planning workshop



Agile Release Planning

- "Agile Release Planning" is my name for a set of basic ideas and <u>practices</u>
- · Key ideas:
 - Adaptive planning
 - Revise the plan continuously, as we get smarter
 - · We always are missing a lot up-front.
 - Planning > Plan
 - But: The date is important.



We are Unique - 1

- Our approach is Unique
- · We co-trained 8 times with Jeff Sutherland
- We took Ken Schwaber's CSM course initially in 2005
- · We have an MBA
- We teach Agile Release Planning in our CSM and CSPO courses
- Almost every week we lead an Agile Release Planning workshop
- We have 20+ years of experience with all kinds of projects, but we are not a former coder or tester. Business viewpoint.



Unique - 2

- We are not a former coder or tester. <u>Business</u> <u>viewpoint</u>. MBA also.
- · Follow-up via our free Webinars
- · We have written two books:
 - · Agile Release Planning
 - · A Scrum Introduction
- · We have two blogs:
 - · on LeanAgileTraining.com
 - · on LinkedIn
- \cdot We are positioned to help you become better
- We deal, better, with the specific issues at your place and in your situation



Workshop!

- Real work & right-sized
- · A key difference...
- · Real work from a company or organization
- Real work from one of the participants in your "Team" (of ~4 people)
- · And real people in your new "Team"




Two formats

- · 8 hours
- · H-H or F
- · Online or in-person




Two Types

- · Public: Anyone can sign up.
- In-House: Just for people in your team or your company.
- If you have 3 of your people in a public workshop, it has similar benefits.



Approaches

- Many, including...
- Personal
- Conversational
- Interactive
- · Humorous
- Straight-forward
- Fun
- Engaging




Pieces - 1

- Vision
- User Stories
- Drivers
- BV Points
- Story Points
- · ROI factor



Pieces - 2

- Other factors (for ordering)
- Using Velocity
- Laying out in Sprints
- Contingency
- · Landing Strip (final testing, etc)
- Identify the first date
- Discuss evolution



Continual improvement

- · PB Refinement (how to do it)
- · Revising the Plan
- · Changing the culture




Attitudes & Culture

- We have a plan (always revising)
- · BUT KEY:
- We are changing the culture
- Changing the attitudes toward success, toward planning, toward pressure on the team, toward "the Plan"
- We are using the tools to have a better life



Results — 1

- We have some initial plays to audible from. (football metaphor)
- · The team sees the **same elephant.**
- The team is more motivated (they helped create the plan).
- The team has shared the tacit knowledge.
- We can now prioritize our stupidity.
- We have an initial plan (always not very good) and we can <u>improve</u>.



Results — 2

- The people in the workshop don't just have new ideas — they also have an Agile experience.
- ARP is the **best way** to get the team ready to be successful.
- The ARP workshop is the **best way** to teach these key skill sets and to have them experience many of the Agile values.
- One example: They see with real work that we spend more time planning, but we never believe any plan. We always expect the future to be different.
- And they see that the next revised plan is likely to be better...



TWO: Workshop Details



Agile Release Planning workshop

- · Real work
- Real work from one of the participants in your "Team" (or 4 people)
- PO is usually the person linked (most) to the real work




Better situation

- More than 1 "table" in the room
- · All teams learn from each other



Comments

- You are very active with your Team, most of the time
- AND...plenty of opportunity to ask questions
- Questions often in the form of:"How do I get my team to do [X]...?"



Attendees say...

- · Should be required
- Essential
- This is when everything came together for me
- · Now I can do agile!
- Learning by doing
- · Attendees strongly recommend



In-House

- We also do the ARP workshop as an inhouse workshop
- · Contact me to discuss



Date/Time: We can negotiate

- Open to your proposals of date, esp. if you have 3+ people
- · Open to start at different times
- (I usually do 8:30 5:30 or 8:30 12:30 but open to your needs)
- · Contact me!



Sign-up

- You can sign up easily online here (and see the schedule) - FREQUENT:
- https://leanagiletraining.com/lean-agile-and-scrumcourses/
- The next in-person workshops:
- Charlotte, Apr 25: https://leanagiletraining.com/
 courses/agile-release-planning-charlotte-2025-0425/
- Charlotte, May 21: https://leanagiletraining.com/
 courses/agile-release-planning-charlotte-2025-0521/
- · Those two sessions will almost certainly happen.
- The next online workshop, TBD.
- · Or: LET'S TALK!



Links:

- If you want a workshop on a given date, tell us. We hope to accommodate you.
- Each workshop listing on LAT has some more details.
- Another Write-up (you will see one on this page):
- https://leanagiletraining.com/lean-agileand-scrum-courses/scrum-and-agilecourse-descriptions/



THREE: Online



Online

- Some courses/workshops are online
 - · We are also doing <u>in-person</u> workshops
- We recommend the Half-day format. (It's tough to be on Zoom all day)
- Sometimes Half-day fits families better (eg, baby sitting) — or doing other work that same day
- We also offer Full-day format (for those who need/prefer that)



Online Tools

- · Zoom for now
- Break-out rooms
- <u>mural.co</u> an online simultaneous collaboration platform
 - · Mainly for "stickies"
 - "Steal" it for your remote team
- Hand drawn pictures and notes. Via Good Notes app on iPad Pro with Apple pencil.
 Will send as PDF.




FOUR: Discussion / Questions



Benefits

- · You can do it better!
 - At the high level and the low level
- · You can teach it better!
- You can address key problems blocking Agile success
- · You can use it to change the culture
- You get certified.



Our Webinars

- Two types:
 - About our courses and workshops (30 mins)
 - About agile topics, or ideas to improve (60 mins)
- · You are welcome to BOTH. Both free.



Next Webinars Sessions...

- What is the best topic for a future session?
- You can suggest...
- Please contact me with suggestions.
 jhlittle@leanagiletraining.com
- Next Webinars (free):
- https://leanagiletraining.com/lean-agile-andscrum-courses/
- MEETUP:
- https://www.meetup.com/lat_webinars/



CLOSING

- Thank you!
- · I'm always happy to discuss further.

Joseph Little

LeanAgileTraining.com

info@leanagiletraining.com

(704) 376-8881

